# 2016-17 Senior Survey Results

# **Pre-College Traits**

Gender	57.8	%Female	42.2	%Male		
Race	74.9	%White	25.1	%Oth./Unk.		
Award Category (Socioeconomic status)	27.1	%Pell	29.4	%DNQ*		
Average ACT	25.1					

\*Did not qualify for any federal financial aid

## **Campus Participation**

These questions were answered with No = 0 and Yes = 1, so the mean gives the proportion participating. (i.e. Mean of 0.45 says that 45% of students participated)

	Number	Mean	St. Dev.
Did you join a social fraternity or sorority?	462	0.56	0.496
Did you participate in any Intramural Sports?	460	0.46	0.499
Did you participate in intercollegiate NCAA athletics?	462	0.37	0.483
Did you participate in an internship program?	462	0.66	0.472
Did you receive academic credit for this experience?*	307	0.60	0.490
Did you participate in a college music ensemble?	462	0.18	0.386
Did you participate in any other clubs or organizations at Augustana?	461	0.78	0.415
Did you enroll in an independent study?	461	0.23	0.421
Did you assist a faculty member with their research?	462	0.22	0.415
Did you conduct an undergraduate research project?	460	0.49	0.500
Did you volunteer in the community?	462	0.87	0.336
Did you ever volunteer when it was not required or strongly encouraged by an			
organization in which you were a member?	462	0.64	0.481
Did you participate in a Service Learning course?	461	0.29	0.454
Were you ever enrolled in an honors course?	461	0.09	0.281
Were you a member of an Honor Society on campus?	462	0.22	0.415
Did you ever participate in a study abroad program?	461	0.54	0.499

\* Only those students who participate in an internship responded to this question, so the percentage of those receiving academic credit for their internship is out of the total number of students who participated in an internship.

#### Advising in the Major

Each of the questions below were answered on one of the following 5 point scales.

\*1=Strongly Disagree, 2=Disagree, 3=Neutral, 4=Agree, 5=Strongly Agree

\*\*1=Never, 2=Rarely, 3=Sometimes, 4=Often, 5=Very Often

\*\*\*1=Never, 2=Less than once per term, 3=1-2 times per term, 4=2-3 times per term, 5=We communicated regularly throughout each term

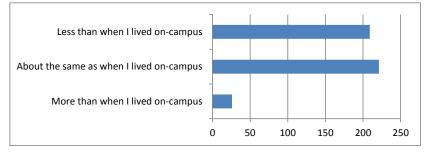
	Number	Mean	St. Dev.	Responded 4 or 5
In this major, my adviser helped me select courses that best met my educational or				
personal goals.*	652	4.14	0.990	81.7%
In this major, how often did your major adviser ask you about your career goals and				
aspirations?**	649	3.81	1.073	65.2%
In this major, my adviser connected me with other campus resources and				
opportunities (Student Activities, CORE, the Counseling Center, etc.) that helped me				
succeed in college.*	650	3.80	1.074	68.2%
In this major, how often did your major adviser ask you to think about the				
connections between your academic plans, co-curricular activites, and your career				
or post-graduate plans?**	652	3.70	1.123	60.9%
About how often did you talk with your adviser in this major?***	652	3.58	1.094	46.9%

## **Residential Life**

Each of the questions below were answered on the following 5 point scale. \*1=Strongly Disagree, 2=Disagree, 3=Neutral, 4=Agree, 5=Strongly Agree

	Number	Mean	St. Dev.	Responded 4 or 5
My on campus living experience helped me develop useful ways to handle conflict				
and resolve disagreement tactfully.*	458	3.52	0.844	52.4%
The Transitional Living Area (TLA) experience helped me develop the skills to live				
independently.*	459	3.53	1.081	56.2%

How often did you participate in on-campus events during your senior year?

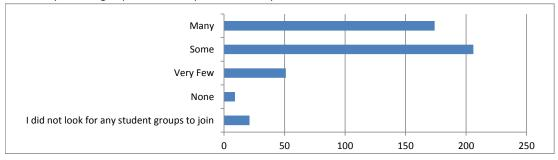


#### **Co-Curricular**

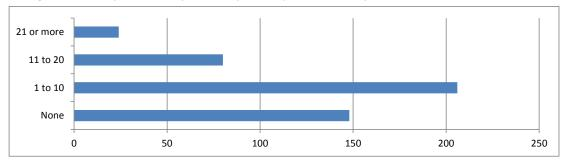
\*Responses: 1=Strongly Disagree, 2=Disagree, 3=Neutral, 4=Agree, 5=Strongly Agree

	Number	Mean	St. Dev.	Responded 4 or 5
My out-of-class experiences have helped me connect what I learned in the				
classroom with real-life events.*	462	4.04	0.798	80.1%
My out-of-class experiences have helped me develop a deeper understanding of				
myself.*	462	4.25	0.782	87.4%
My out-of-class experiences have helped me develop a deeper understanding of				
how I interact with someone who might disagree with me.*	462	4.16	0.747	86.6%
My co-curricular involvement helped me build a network of healthy lasting				
friendships.*	462	4.22	0.860	82.0%
My co-curricular involvement helped me develop a better understanding of my				
leadership skills.*	461	4.27	0.777	86.3%
My co-curricular experiences encouraged interactions with students who were very				
different from me in race, ethnicity, sexual orientation, religious beliefs or				
social/political values.*	462	3.96	0.856	76.6%

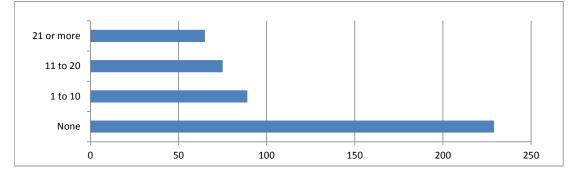
How many student groups or clubs did you find that fit your interests?



## During this academic year how many hours did you work per week on campus?



During this academic year how many hours did you work per week off campus?



# Curriculum outside major

Each of the questions below were answered on one of the following 5 point scales.

\*1=Strongly Disagree, 2=Disagree, 3=Neutral, 4=Agree, 5=Strongly Agree

\*\*1=Never, 2=Rarely, 3=Sometimes, 4=Often, 5=Very Often

	Number	Mean	St. Dev.	Responded 4 or 5
The skills I learned in my general education courses helped me succeed in my major				
courses.*	461	3.47	1.048	57.9%
The classes I took outside my major(s) helped me appreciate the way that different				
disciplines make sense of the world.*	460	3.97	0.872	78.7%
My classes outside my major(s) challenged me to produce my best academic work.*	462	3.49	1.017	56.9%
In your non-major courses, about how often were you asked to include different				
perspectives (different races, religions, genders, political beliefs, etc.) in class				
discussions or writing assignments?**	461	3.67	0.858	59.0%
About how often did you discuss ideas from your non-major courses with faculty				
members outside of class?**	460	2.98	0.945	28.9%
Symposium Day activities influenced the way I now think about real world issues.*				
	461	3.21	1.052	45.8%
I am confident in my ability to interpret numerical and statistical quantities.*				
	461	3.98	0.872	76.1%
In your non-major courses, about how often were you asked to put together ideas				
or concepts from different courses when completing assignments or during class				
discussions?**	461	3.36	0.834	45.3%

## **Overall Curricular Experience**

Each of the questions below were answered on one of the following 5 point scales.

\*1=Strongly Disagree, 2=Disagree, 3=Neutral, 4=Agree, 5=Strongly Agree

\*\*1=Never, 2=Rarely, 3=Sometimes, 4=Often, 5=Very Often

	Number	Mean	St. Dev.	Responded 4 or 5
My one-on-one interactions with faculty have had a positive influence on my				
intellectual growth and interest in ideas.*	460	4.41	0.715	91.3%
The faculty with whom I have had contact were interested in helping students grow				
in more than just academic areas.*	461	4.30	0.716	90.0%
How frequently did your faculty ask you to examine the strengths and weaknesses				
of your own views on a topic or issue?**	459	3.49	0.939	52.1%
How often did you receive feedback on your in-class presentation style that helped				
you improve your oral communication skills?**	461	3.61	0.809	57.7%
I really worked hard to meet my instructors' expectations.**	461	4.28	0.760	85.9%
How often did faculty and staff emphasize the importance of contributing to the				
quality of local neighborhoods and surrounding community?**	462	3.36	1.043	46.5%
How frequently did your faculty ask you to try to understand someone else's views				
by imagining how an issue looks from his or her perspective?**	461	3.61	0.888	57.9%
The courses I needed to take were available in the order in which I needed to take				
them.*	462	3.46	1.062	60.0%

# Library

Each of the questions below were answered on one of the following 5 point scales.

\*1=Strongly Disagree, 2=Disagree, 3=Neutral, 4=Agree, 5=Strongly Agree

\*\*1=Never, 2=Rarely, 3=Sometimes, 4=Often, 5=Very Often

	Number	Mean	St. Dev.	Responded 4 or 5
My interactions with the librarians helped me improve my approach to researching				
a topic.*	460	3.57	0.868	55.4%
How often did you study - by yourself or in small groups - in any part of the Center				
for Student Life (CSL) or the Tredway library?**	461	3.80	1.083	63.3%

## Experiences in the major

Each of the questions below were answered on one of the following 5 point scales.

\*1=Strongly Disagree, 2=Disagree, 3=Neutral, 4=Agree, 5=Strongly Agree

\*\*1=Never, 2=Rarely, 3=Sometimes, 4=Often, 5=Very Often

	Number	Mean	St. Dev.	Responded 4 or 5
The courses offered in this major allowed me to explore my specific interests.*	650	4.12	0.814	83.1%
	0.00	4.12	0.014	05.170
The courses I took in this major seemed to follow each other in a logical sequence.*	650	4.09	0.842	80.3%
Faculty in this major were accessible and responsive outside the classroom.*	651	4.33	0.716	89.4%
In this major, I consistently received feedback on my writing that helped me improve my written communication skills.*	651	3.94	0.922	74.3%
In this major, how frequently did your faculty emphasize analyzing the basic elements of an idea, experience, or theory, such as examining a particular case or				
situation in depth and considering its components?**	651	4.11	0.815	78.3%
In this major, how frequently did your faculty emphasize applying theories or				
concepts to practical problems or in new situations?**	650	4.18	0.788	82.6%
In this major, how frequently did your faculty emphasize making judgments about the value of information, arguments, or methods, such as examining how others				
gathered and interpreted data and assessing the soundness of their conclusions?**	648	4.08	0.856	76.9%

547	3.70	1.676	72.8%
650	4.00	0.890	75.2%

Percent of students who had two or three majors.	43.1%
Percent of students who had three majors.	1.7%

## Environment

Each of the questions below were answered on one of the following 5 point scales.

\*1=Strongly Disagree, 2=Disagree, 3=Neutral, 4=Agree, 5=Strongly Agree

\*\*1=Definitely Not, 2=Not Really, 3=Not Sure, 4=Most of the Time, 5=Definitely Yes

	Number	Mean	St. Dev.	Responded 4 or 5
The college emphasized an atmosphere of ethnic and cross-cultural understanding.*	461	3.69	0.900	66.4%
Augustana College was concerned about me as an individual.*	462	3.43	1.092	50.9%
I felt a strong sense of belonging on campus.*	460	3.85	0.980	69.8%
Augustana faculty and staff welcomed student input on institutional policy and				
handbook decisions.*	462	3.34	1.034	44.4%
There are enough places on campus for students to study effectively.*	460	3.66	1.064	70.2%
When you had questions or concerns about financial issues, were the offices you				
contacted responsive and helpful?**	462	3.33	1.796	69.0%

## Outcomes

Each of the questions below were answered on one of the following scales.

\*1=Strongly Disagree, 2=Disagree, 3=Neutral, 4=Agree, 5=Strongly Agree

\*\*1=Definitely Not, 2=Probably Not, 3=Not Sure, 4=Probably Yes, 5=Definitely Yes

\*\*\*0=No, 1=Yes

	Number	Mean	St. Dev.	Responded 4 or 5
If you could relive your college decision, would you choose Augustana again?**	462	4.17	0.991	81.2%
I am certain that my post-graduate plans are a good fit for who I am right now and				
where I want my life to go.*	462	4.11	0.867	79.2%
Do you have a job confirmed or have you been accepted to graduate school?***	462	0.45	0.498	

# 2016-17 Senior Survey post-graduate preparation

For what purpose did you use your Augie Choice money?	l've never heard of Augie Choice	I didn't use my Augie Choice money even though I knew about it	Internship	Study Abroad or International Tour	Undergraduate research project
457 Responses	0.4%	8.3%	26.5%	59.5%	5.3%

When did you actively begin to create your resume or portfolio in preparation to apply for your first job or graduate school?	Freshman Year	Sophomore Year	Junior Year	Senior Year	I haven't started yet
458 Responses	23.1%	33.8%	29.3%	11.6%	2.2%

Percentage of students who applied to graduate or professional school.	33.3%	462 Responses
Percentage of those who applied that were accepted into graduate or professional school at the time of the survey (which may be as early as		
January).	78.9%	152 Responses
Percentage of those who applied that were accepted into their first or		
second choice graduate or professional school at the time of the survey.	74.5%	153 Responses

Please indicate the highest academic degree you intend to obtain- even if	Bachelor's Degree	Master's Degree in a professional field (MBA, MBS, MPH, MDiv, etc.)	Master's Degree in a liberal arts field (MA, MS)	MD, DD, DVM (medical degree)	Ph.D.
you aren't planning to go	21.4%	24.9%	19.7%	13.8%	13.8%
back to school right away.		Master's			
	JD (law	Degree in Fine			
	degree)	Arts (MFA,			
		Mmus)			
457 Responses	2.4%	3.9%			

Who recommended that you use the resources in	Faculty within my major(s)	Faculty outside my major(s)	My first year adviser	My major adviser	Residential Life staff
CORE (Careers	68.6%	27.7%	32.0%	50.9%	6.1%
Opportunities Research Exploration)?*	Student Activities staff	My parents	Another student	Other Administrators	No one recommended CORE to me
462 Responses	8.4%	20.1%	30.7%	18.4%	4.3%

	Graduate	Graduate			
	school full-	school part-	Work full-time	Work part-time	Volunteer
	time	time			
What are your immediate	29.2%	3.2%	63.4%	11.7%	8.4%
plans after you graduate	Join the				
from Augustana College?*	military or	Take some time			
	other	off to consider	Internship		
	government	future plans			
	service				
462 Responses	0.9%	14.5%	0.4%		

\*Students were allowed to choose multiple responses so these categories may total to more than 100%.

If you have already accepted a job offer, how did you find out about this opportunity?	Personal contacts, networking, word of mouth, family or friends	The Augustana college Internships and Career Office resources or contacts (including on- campus recruiting)	Faculty resources or contacts	Contacts made through an internship, clinical experience, practicum, summer job, etc	Applying directly to the organization/co mpany where you now work
	42.0%	8.4%	6.9%	6.1%	6.1%
	Through a third party recruiter, placement agency, or head hunter	Augie Hub	Other job search or professional website	Career Fair	
131 Responses	4.6%	1.5%	8.4%	6.9%	

If you have already accepted a job offer, please indicate your approximate		Between \$20K and \$30K per year	Between \$30K and \$40K per year	Between \$40K and \$50K per year	Between \$50K and \$60K per year
starting salary. (Responses	26	23	27	18	20
give number of students which selected each range).	More than \$60K per year				
	12				